# Gem Pendant Cluster 09

## GMPECU09



### Materials

Hand blown corroded borosilicate glass and hand finished or electroplated brass.

## Weight incl. canopy

~20 lbs

### **Power Input**

110-120V 50-60Hz

## Light Source (included)

9 Proprietary Gem LEDs. 20W, 1860 Lumens, 2700K warm white. CRI>95.

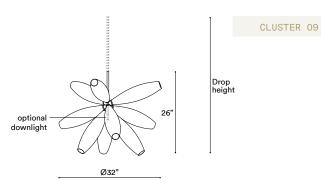
Optional Downlight available on request, 2.2W, 206 Lumens

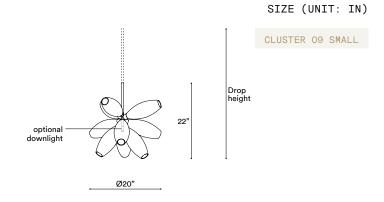


GEM PENDANT CLUSTER 09

CONFIGURATION


## STEP 1 - CHOOSE YOUR SIZE






## STEP 2 - CHOOSE YOUR METAL FINISH

METAL FINISH








## STEP 3 - CHOOSE YOUR GLASS FINISH

GLASS









## Metal tube to order

Specify your Drop height in cm to our sales team.

Note:

No cable showing Not adjustable on site.

Drop Height Minimum: 28"/26"

MADE TO ORDER

## Drop Height Kit

Note:

No cable showing, Adjustable on site Drop Height min.: 30"/28", max.: 91"/89" by combining five tubes of different length from 2" to 31.5"

DROP HEIGHT KIT

## STEP 5 - CHOOSE YOUR CANOPY AND DRIVER

CANOPY + DRIVER

+ Single canopy with built-in phasecut driver. Recommended.



MATCHING FINISH

PHASECUT

+ Single canopy with built-in driver and alternative dimmable standards, if required by electrician.





MATCHING FINISH

1-10 VOLT

## **Brass Finish**

### **Brushed Brass**

Brass hand finished with horizontal brushing. Protected with a semi-gloss transparent coating.

### **Brushed Bronze**

Brass with accelerated aging to become a bronze finish. Hand finished with horizontal brushing. Protected with a semi-matt transparent coating.

### **Blackened Brass**

Brass with accelerated aging to become an extra dark chocolate finish. Hand finished with horizontal brushing. Protected with a semi-matt transparent coating.

### **Brushed Nickel**

Electroplated nickel over Brass with horizontal brushing.
Protected with a semi-gloss transparent coating.

### **Polished Nickel**

Electroplated Nickel over polished brass. Protected with a semi-gloss transparent coating.











## **Custom Finish**

Our products can be customized with most metal finishes, please check with our design advisors if you have any particular requirement.

Please advise if our products are to be installed close to air conditioning vents or in windy or salty air conditions.